Queensland Kindergarten Funding Guide for QGrants Kindergarten Program Provider NEW application Sessional Kindergarten





Contents

KPP application – NEW Sessional Kindergarten	3
What you need before you start	3
Insurance and Program Details	3
Teacher Details	4
Accessing QGrants and getting started	4
Lodging a NEW application	5
Accounts	5
Organisation details	6
Insurance and Program details	7
_Service Info	9
Service Info Cont.	10
Service Approvals	11
Teacher Details	12
Attachments	13
Declaration	14
Summary	15

KPP application – NEW Sessional Kindergarten

QGrants is a whole-of-government grants management system that operates as one portal for you to apply for Early Childhood (EC) grants and other grants across the Queensland Government.

This guide has been developed to assist Sessional Kindergartens with applying for approval as a Kindergarten Program Provider (KPP) under Queensland Kindergarten Funding (QKF).

It is strongly recommended that you review the 'What you need before you start' section, as there are a number of documents that need to be uploaded during the QGrants application process.

If you require assistance you can contact the Department by email at kindyfunding@qed.qld.gov.au or you can call the Grants Management and Funding Team on 07 3035 2244.

What you need before you start

You will need to have the following information prior to commencing the application:

Insurance and Program Details

- Current public liability insurance details (Start and Expiry dates and value of insurance coverage)
- Number of approved kindergarten programs you run at the service
- Program name/s, Parent out of pocket cost per day and how many weeks per year the program will operate.

Teacher Details

You will be required to list the name/s of the early childhood teacher/s delivering the kindergarten program/s.

The teacher delivering the kindergarten program must have an approved early childhood teaching qualification under the National Law.

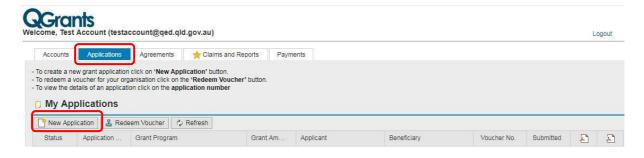
Services are responsible for assessing their teacher/s' qualifications and ensuring these qualifications meet the requirements of the National Law.

Information to help services and early childhood teachers determine if their qualification meets National Law requirements is available on the <u>ACECQA website</u>.

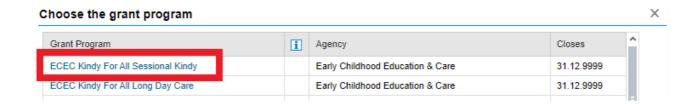
Accessing QGrants and getting started

Step 1: Log into QGrants using the login email and password: https://ggrants.osr.qld.gov.au/portal.

Step 2: At the welcome screen select the Applications tab and click on New Application.



Step 3: Click on the **ECEC Kindy For All Sessional Kindy** grant program from the pop-up box. Click on **OK** to continue. **Note:** You may need to scroll down to be able to click on the correct grant program.



Lodging a NEW application

To lodge a KPP application, you must complete all the steps of the application process.

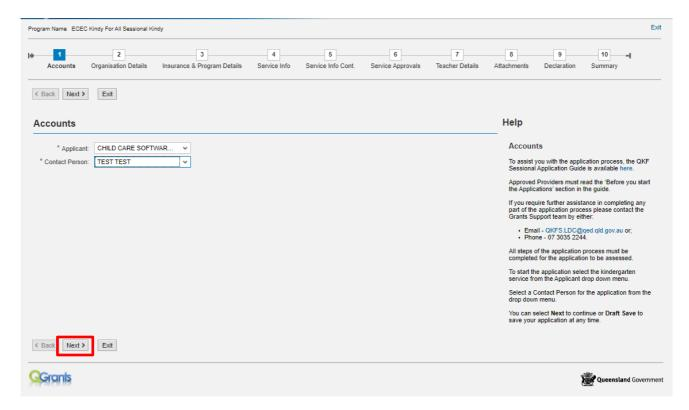
Accounts

First you must select the **Applicant** from the drop-down menu. The applicant is your Service Name.

Select a **Contact Person** for the application from the drop-down menu.

If you are unable to find the Applicant Name or the Contact Person, you will need to exit the application and ensure that you are linked to the correct accounts on the Accounts tab. If you are not linked to the accounts, you will not be able to submit an application for the new service.

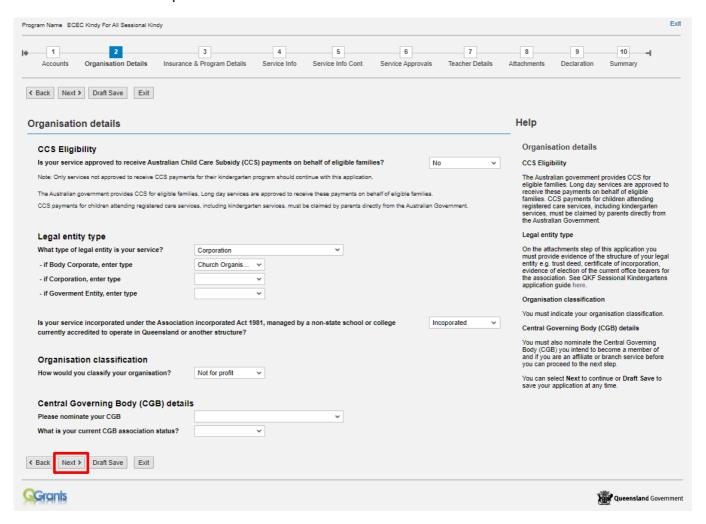
Click Next to continue.



Note: If you receive an error message, you must email <u>kindyfunding@qed.qld.gov.au</u> or call 07 3035 2244 with the applicant account ID and the error details. You will not be able to proceed with the application until the error has been resolved.

Organisation details

Enter the information required and click next to continue.



Insurance and Program details

Insurance Coverage

You must provide the Department with the details of your current public liability insurance (This can be obtained from your Insurance Certificate of Currency).

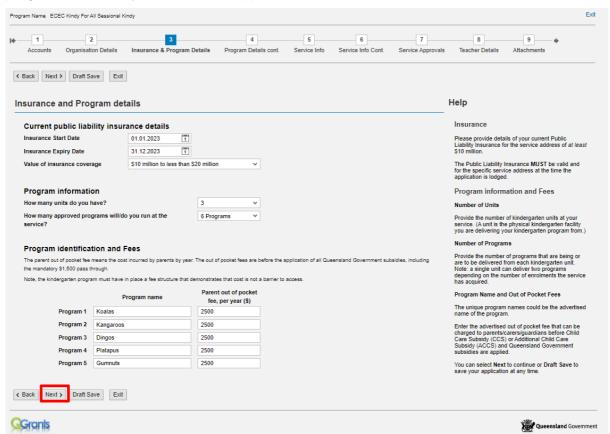
To be eligible for KPP status, you must have at least \$10 million of public liability insurance that covers the full calendar year.

Program Information

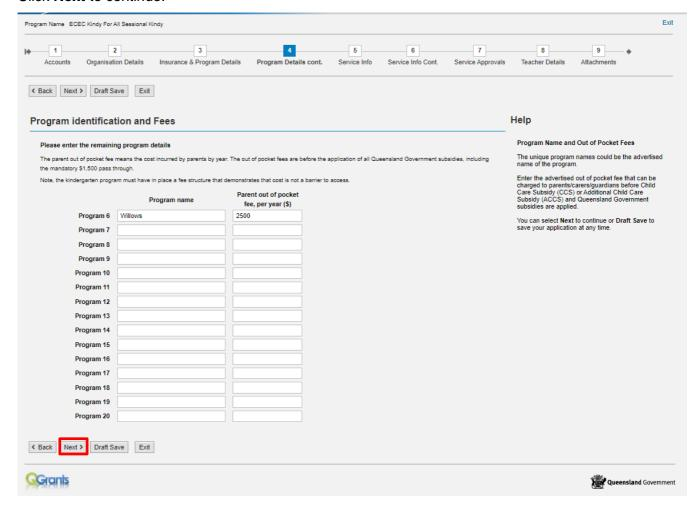
You must provide the number of Units and kindergarten programs you will be running in the current calendar year. You are not locked into this number. If you wish to increase or decrease the number of programs, please email kindyfunding@qed.qld.gov.au to update this information on your agreement.

<u>Fees</u>

You must provide the Name of the program and the annual and hourly out of pocket for the program (before any subsidies are applied).

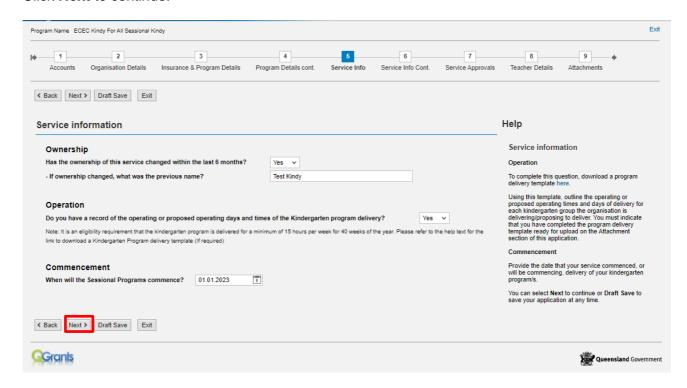


The initial screen is limited to 5 programs. If you have selected 6 or more, when you click next, you will be able to add the program details of the additional programs.



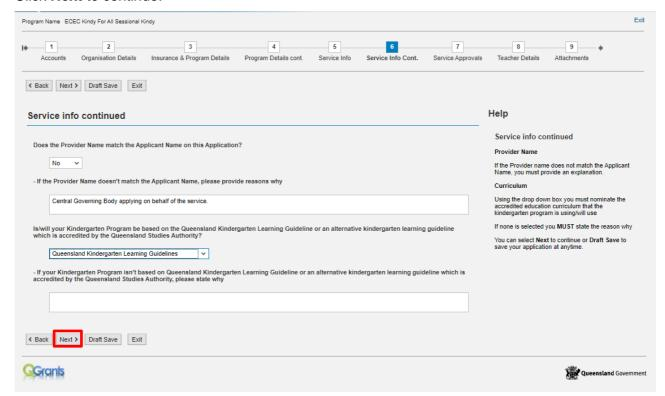
Service Info

You must provide the information about the service that the application is for. Click **Next** to continue.



Service Info Cont.

You must provide the information about the service that the application is for.



Service Approvals

Click **Next** to continue.

You must provide the information about the service approval that the application is for.

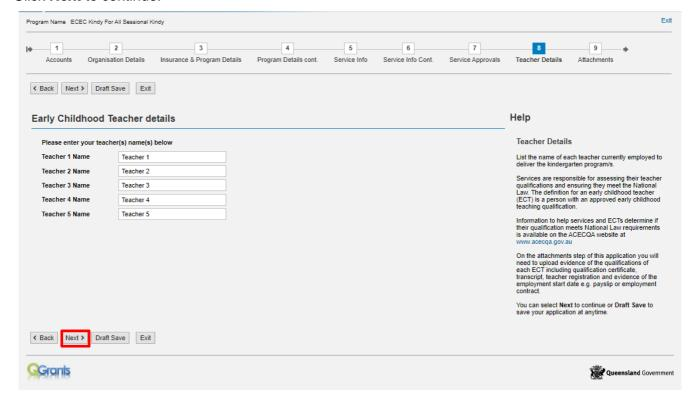
Program Name ECEC Kindy For All Sessional Kindy 3 4 5 6 8 9 Accounts Organisation Details Insurance & Program Details Program Details Service Info Service Info Cont. Service Approvals Teacher Details Attachments Help Service approvals Service Approvals Service approval It is an eligibility requirement that your service hold a current service approval under the Education and Care Services National Law (Queensland) OR a service approval for a Centre Based Child Care Service, under the Education and Care Services Act Note: It is an eligibility requirement that your service hold a current service approval under the Education and Care Services National Law (Queensland) OR a service approval Service approval type Approval under the Education and Care Se... Date service approval was granted 01.11.2022 If your service holds a current service approval under Education and Care Services National Law (Queensland) A Service Approval number starts with SE-. Please enter numbers only. SE-001987656 - Service approval number - Name of approved service ABC Kindy If your service holds a current service approval for a Centre Based Child Care Service, under the Education and Care Services Act 2013 (or other applicable child care legislation) - Provider approval number - Provider Name **G**Grants Queensland Government

Teacher Details

List the name of each early childhood teacher currently employed to deliver the kindergarten program.

A new service applying for KPP status must have a teacher delivering the kindergarten program who has an approved early childhood teaching qualification under the National Law. Services changing ownership can apply with a 'working towards' early childhood teacher, provided they have an exceptional circumstance approval for the teacher from the Department.

Services are responsible for assessing their teacher/s' qualifications and ensuring these qualifications meet the requirements of the National Law. For more information refer to the **Before you start** section.

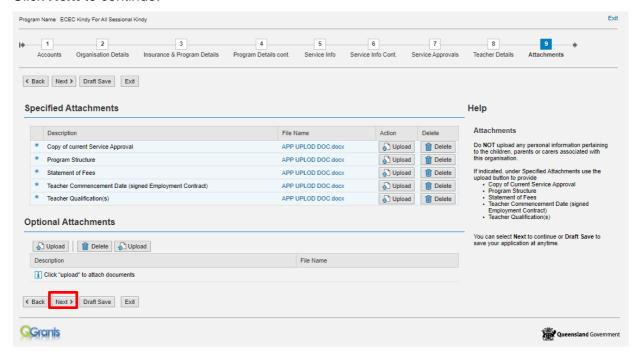


Attachments

Any question you answered that requires an attachment will be listed in the Specified Attachments list.

To be able to continue with the application, you must provide all the necessary documentation that is required to assess your application for KPP status.

If you need to upload other documents that would assist with the application, you can upload those in the Other attachments section.



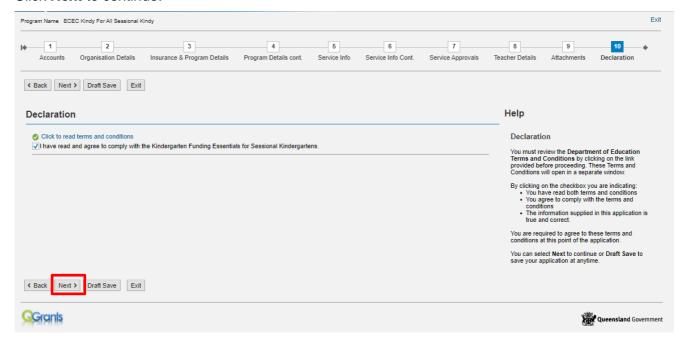
Declaration

On the **Declaration** screen, you must review the Department of Education's Terms and Conditions and Sessional Kindergarten Funding Essentials by clicking on the link provided. These Terms and Conditions and Funding Essentials will open in separate windows.

By clicking on the checkboxes, you are indicating:

- You have read both Terms and Conditions and the Funding Essentials and you agree to comply with these terms and conditions.
- The information supplied in this application is true and correct.

You are required to agree to these terms and conditions at this point of the application and during each subsequent QGrants claims process.



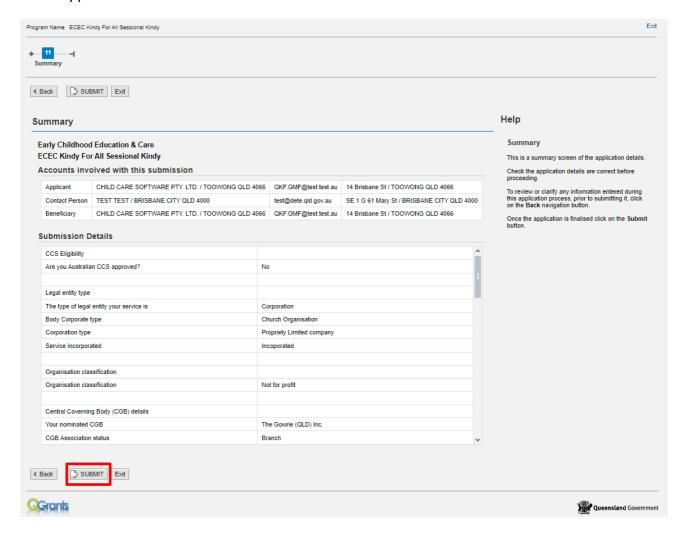
Summary

This screen summarises all details as submitted in the application. Check the application details are correct before proceeding.

To review or clarify any information entered during this application process, prior to submitting it, click on the **Back** navigation button.

Once the application has been finalised it can be submitted by clicking on the **Submit** button.

Note: Once you have clicked on the **Submit** button you will **not** be able to make any further changes to the application.

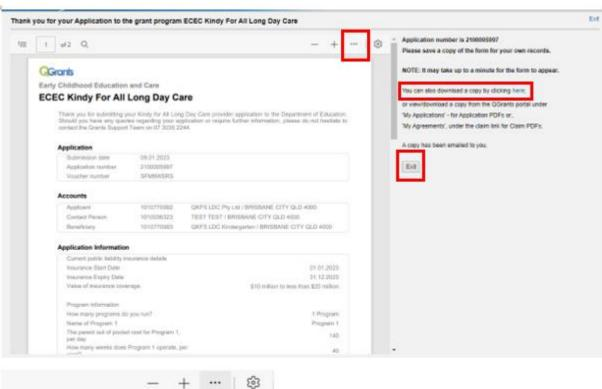


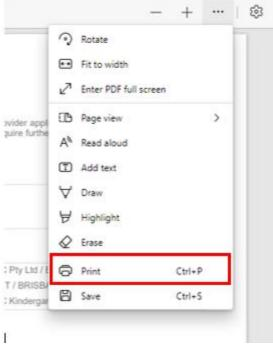
You will then navigate to the summary report.

You can print a hard copy of the summary report by clicking on ... and selecting **Print** or you can download a copy by clicking on the link.

Note: you will also receive an email containing a copy of the application summary.

Click on **Exit** to return to the QGrants home page.





Once the summary report is generated the application will be received by the Department for assessment. Following this assessment process, you will be notified of the outcome of the application.

You are able to view your application at any time by selecting the **Applications** tab and clicking the **Application number** link. To view the Summary page click **view** link.



For queries about the status of the application or for information about the QKF, contact the Department by email at kindyfunding@qed.qld.gov.au or you can call the Grants Management and Funding Team on 07 3035 2244.